
Write the name of the animal below the animal's covering.

























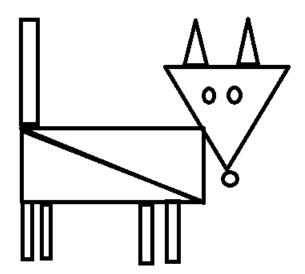
ANIMAL GEO SHAPE ACTIVITY

Grades K-2nd

Instructions: Create a variety of shapes using cut up construction paper (squares, triangles, circles).

Use the pieces to create an animal. Then list how many shapes were used for your animal.

Example:




I made a fox. I used 13 shapes.

I used 5 triangles, 5 rectangles, and 3 circles.

I used 2 triangles to make 1 rectangle.













RAINFOREST ANIMAL ADVENTURE

Grades K-2nd

Move the rainforest animals to their home. Cut and paste the animal pictures into the circles where they belong.

